iQ 22-23-245.2 Scope of Work PlansRidder Park Gilroy Room Refresh

Santa Clara County Of Education 1290 Ridder Park Drive, San Jose, CA 95131



Project Title:

Ridder Park Gilroy Room Refresh

Drawing Title:

Title Page

1290 Ridder Park Drive,

ISSUE DATES

REV DESCRIPTION DAT

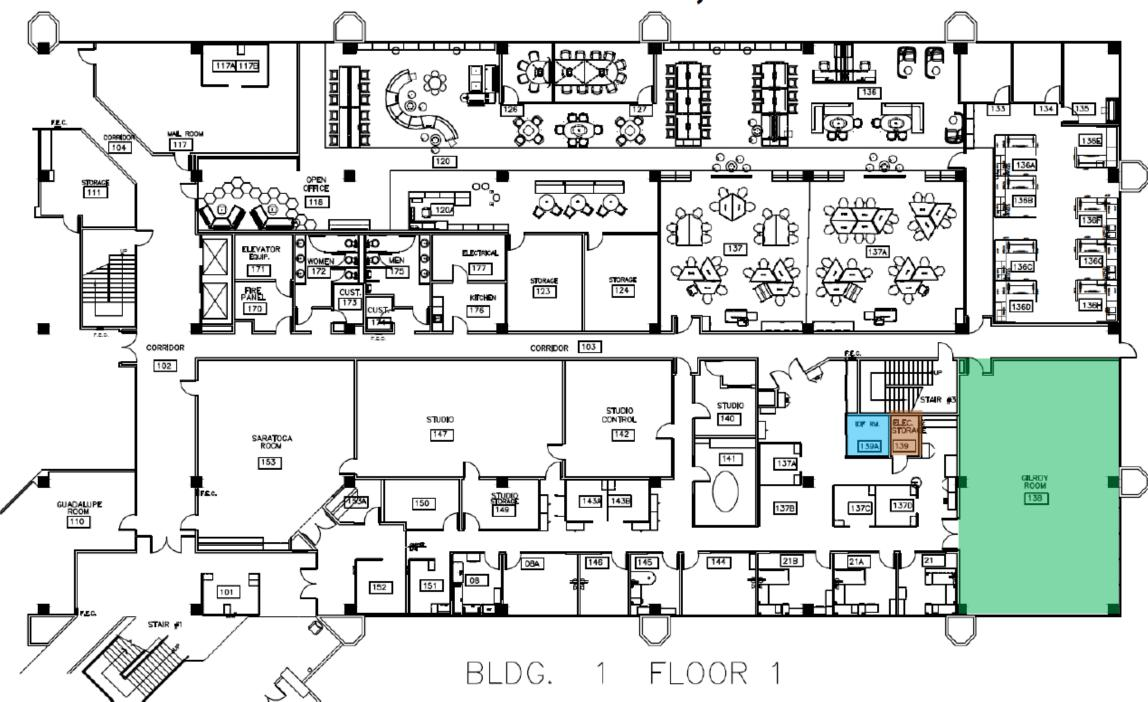
DESCRIPTION Bid Submittal	DATE
Pid Cubmittal	
DIU SUDIIIILLAI	02.06.24

PROJECT CODE:

SHEET NAME:

ISSUED:

SOUTH BUILDING, FLOOR 1





Project Title:

Ridder Park Gilroy Room Refresh

Drawing Title:

Overall Floor Plan

1290 Ridder Park Drive, San Jose, CA 95131

REV	DESCRIPTION	DATE
	Bid Submittal	02.06.24
PROJE	CT CODE:	
ISSUE	D:	

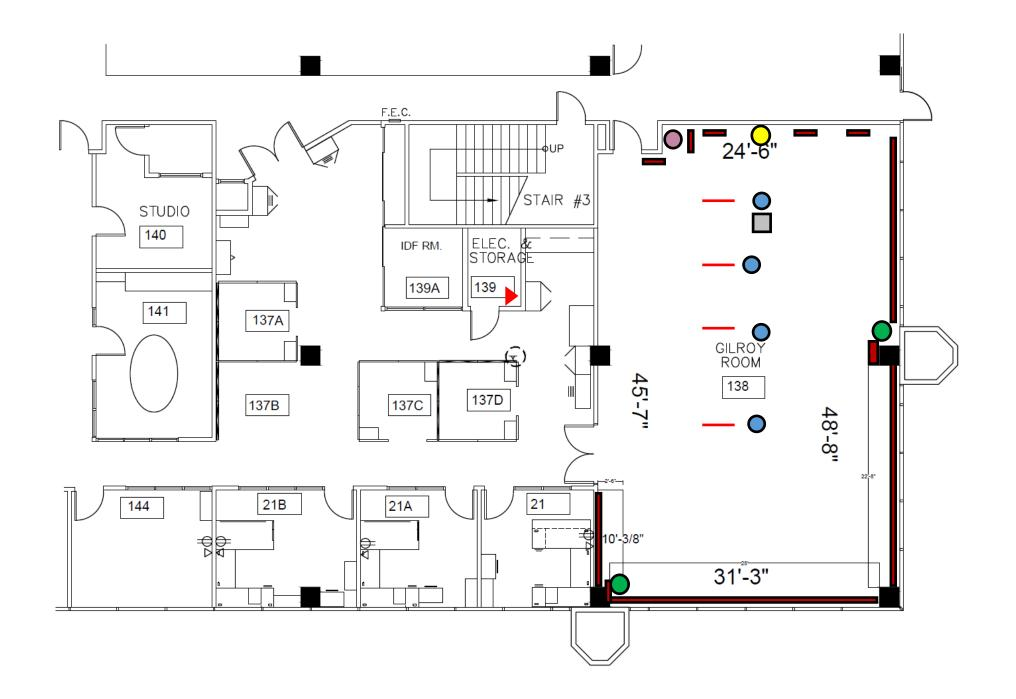
)2

SHEET NAME:

DEMO PHASE

- Detach TV, TV wiring, mounting bracket, and all other attachments and return to owner (SCCOE Coordinator).
- Remove all Ceiling Speakers & wiring and dispose of Properly.
- Disconnect wall-mounted audio controller along with the wiring in walls and ceiling and dispose of Properly.
- Remove Projectors, stands, and wiring return to owner (SCCOE Coordinator).
- Move 2 thermostat Sensors in the room prior to cubicle installation
 Contractor to protect all surfaces, clean work area daily and upon completion.
- Remove electrical and DATA raceway and all outlet that would be hidden behind the cubicle walls and utilize the unused outlet for power to the cubicle. Remove all outlets power, Data, and or switches that would be behind a cubicle wall
- Replace all damaged Ceiling tiles as needed. (approximately 20 Tiles)
- **▶** Breaker Box Location

Notes: Terminate all wiring in accordance with code requirements and for easy access in the future.





Project Title:

Ridder Park Gilroy Room Refresh

Drawing Title:

Demo Plan

1290 Ridder Park Drive, San Jose, CA 95131

ISSUE I	DATES	
REV	DESCRIPTION	DATE
	Bid Submittal	02.06.24
PROJEC	CT CODE:	

03

ISSUED:

SHEET NAME:





Ridder Park Gilroy Room Refresh

Drawing Title:

Scope images 1.0

1290 Ridder Park Drive, San Jose, CA 95131

ISSUE I	DATES	
REV	DESCRIPTION	DATE
	Bid Submittal	02.06.24

PROJECT CODE:

ISSUED:

SHEET NAME:





Ridder Park Gilroy Room Refresh

Drawing Title:

Scope images 1.1

1290 Ridder Park Drive, San Jose, CA 95131

ISSUE I	DATES	
REV	DESCRIPTION	DATE
	Bid Submittal	02.06.24

PROJECT CODE:

ISSUED:

SHEET NAME:





Ridder Park Gilroy Room Refresh

Drawing Title:

Scope images 1.2


1290 Ridder Park Drive, San Jose, CA 95131

ISSUE I	DATES	
REV	DESCRIPTION	DATE
	Bid Submittal	02.06.24

PROJECT CODE:

ISSUED:

SHEET NAME:





Ridder Park Gilroy Room Refresh

Drawing Title:

Scope images 1.3

1290 Ridder Park Drive, San Jose, CA 95131

ISSUE I	DATES	
REV	DESCRIPTION	DATE
	Bid Submittal	02.06.24

PROJECT CODE:

ISSUED:

SHEET NAME:





Ridder Park Gilroy Room Refresh

Drawing Title:

Scope images 1.4

1290 Ridder Park Drive, San Jose, CA 95131

ISSUE I	DATES	
REV	DESCRIPTION	DATE
	Bid Submittal	02.06.24

PROJECT CODE:

ISSUED:

SHEET NAME:





Ridder Park Gilroy Room Refresh

Drawing Title:

Scope images 1.5


1290 Ridder Park Drive, San Jose, CA 95131

ISSUE I	DATES	
REV	DESCRIPTION	DATE
	Bid Submittal	02.06.24

PROJECT CODE:

ISSUED:

SHEET NAME:





Ridder Park Gilroy Room Refresh

Drawing Title:

Scope images 1.6

1290 Ridder Park Drive, San Jose, CA 95131

ISSUE I	DATES	
REV	DESCRIPTION	DATE
	Bid Submittal	02.06.24

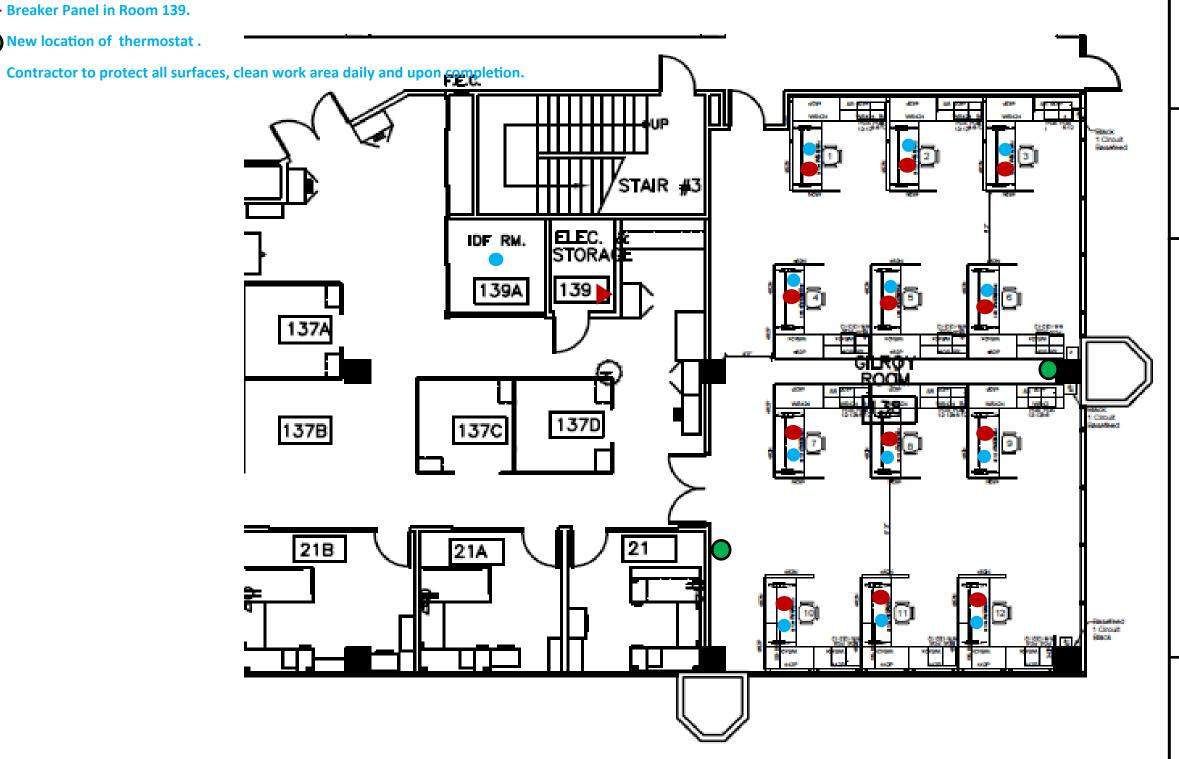
PROJECT CODE:

ISSUED:

SHEET NAME:

INSTALLATION PHASE

- Supply power to cubicles through a power WIP a Junction box must be installed on wall and recessed for better aesthetics. Trace the existing power sources within the room and utilizing unused wall outlets (Breaker #6, 7,9,11). If necessary, install a new breaker and establish fresh power connections for the cubicles. Clearly label all outlets within the cubicles and in the corresponding breaker panel(s) for easy identification and maintenance. Two gang box with 120v circuit, each box to be a different circuit.
- Provide 2 Data Drops per cubicle from IDF room. Terminate 2 lines per cubicle into a surface mounted box. Use Cat6 keystone
- **▶** Breaker Panel in Room 139.
- New location of thermostat.





Project Title:

Ridder Park Gilroy Room Refresh

Drawing Title:

Installation Plan

1290 Ridder Park Drive, San Jose, CA 95131

DATES	
DESCRIPTION	DATE
Bid Submittal	02.06.24
	DESCRIPTION

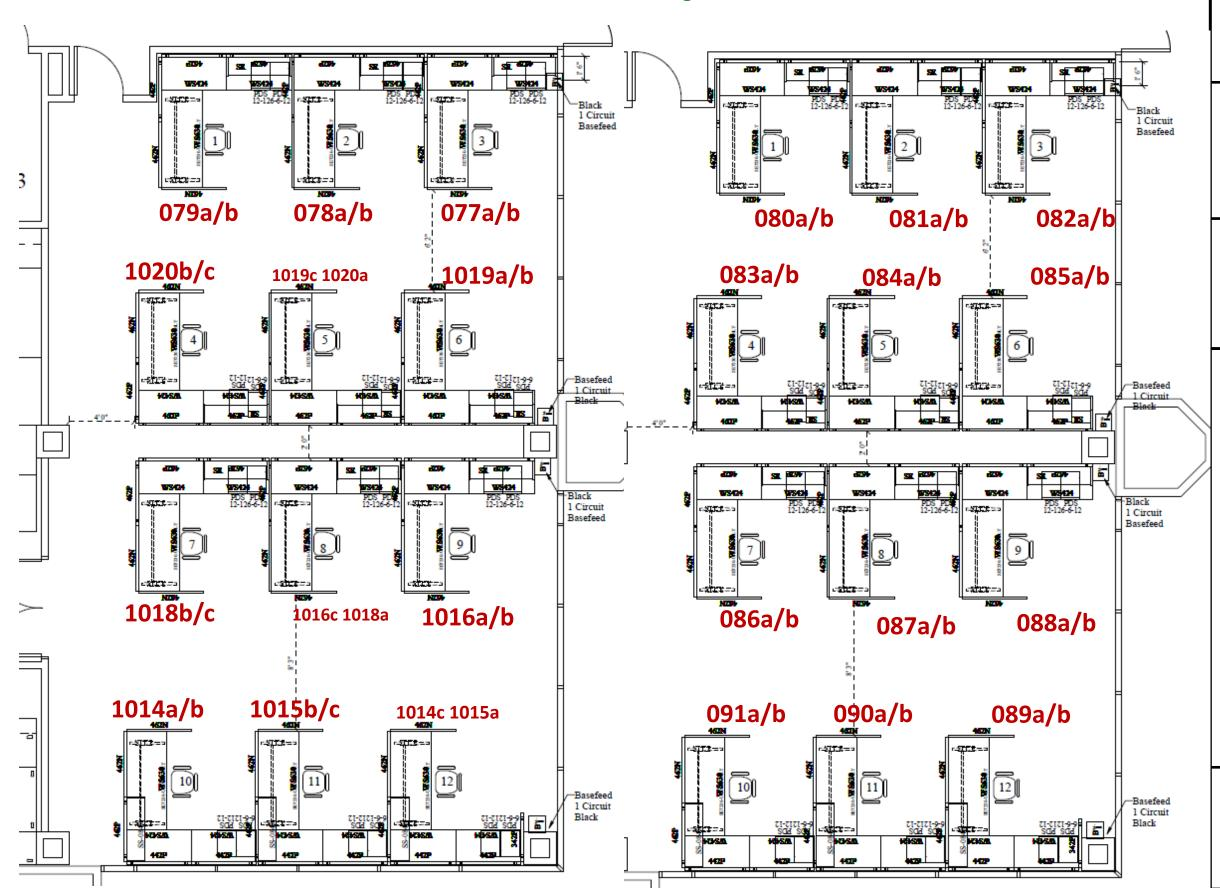
PROJECT CODE:

ISSUED:

SHEET NAME:

Conceptual Data Wire Labeling Plan

Final data line labeling to be determined





Project Title:

Ridder Park Gilroy Room Refresh

Drawing Title:

Data Wire Labeling Plan

1290 Ridder Park Drive, San Jose, CA 95131

ISSUE I	DATES	
REV	DESCRIPTION	DATE
	Bid Submittal	02.06.24
DDG 154	T. CODE	
PROJEC	CT CODE:	
ISSUED):	
SHEET	NAME:	